
## EXCEL<sup>™</sup> replacement parts for Bucyrus<sup>®</sup> & Caterpillar<sup>®</sup> Electric Rope Shovels



# Improve the performance of your electric rope shovels with our EXCEL™ components

Discover the difference our re-engineered spare wear parts can make in your existing equipment to increase performance and decrease maintenance.



#### **Benefits**

- Increase durability
- Increase longevity
- Consistent high quality
- Reduce maintenenance and downtime

## Extraordinary components do not happen by accident

EXCEL™ bronze bushings and components perform better because our standards are higher.

#### Higher tensile strength

Tin is the most expensive ingredient in the metallurgy of bronze alloys, but it creates tougher bushings that last longer. We use the maximum percentage of tin to increase your profits. We certify our crusher bronze to the top end of the CDA specification for tin.

#### Uniform lead distribution

During casting, we use an innovative technique that distributes lead and other alloy grains uniformly. We then use a unique chilling process that ensures the uniform distribution is locked in. Our dedication to lead distribution means that when you use EXCEL<sup>™</sup> cast alloys, there is less friction and more defense against heat build-up. In short, our bushings and other cast parts last longer and have fewer problems.


Standard bronze pour from furnace to ladel in our foundry for EXCEL parts, located in Pekin, Illinois, USA

#### **Optimum concentricity**

Our competitors are content with bushings that are close enough to concentric. We create perfectly concentric bushings using a unique pinch turning method during machining and cut the inside and outside diameters simultaneously. This process guarantees that your bushings are concentric with no weak spots or deformities and lowers the risk of hot spots.

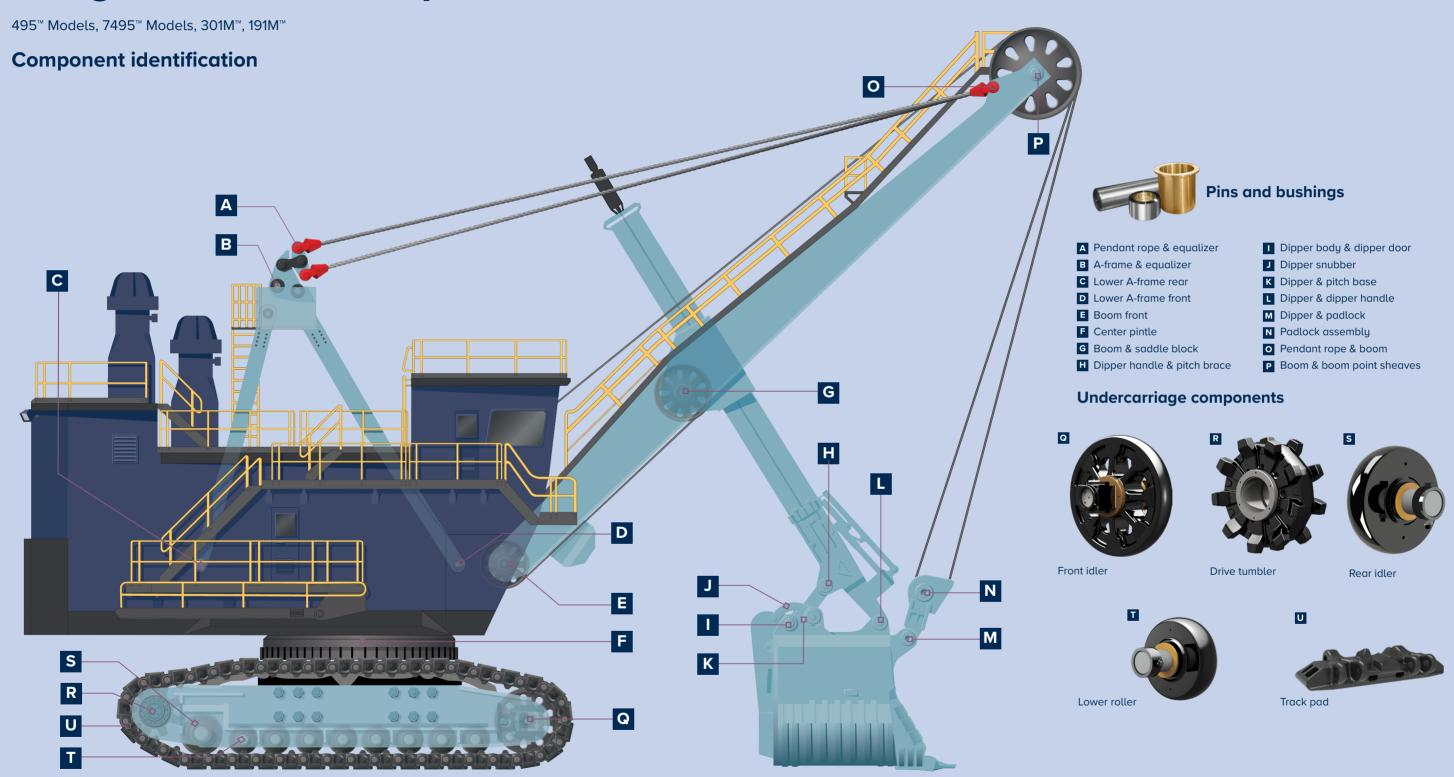
#### Porosity-free/uniform grain structure

We begin preparing for casting by selecting the highest grade pure raw materials. The unique centrifugal casting technique that we use produces a tighter, denser grain structure in the alloy and eliminates nearly all gas pockets. What does this mean to you? The cast alloys you buy from us last longer and have significantly fewer defects.



XL40 bronze components

## **Bucyrus® Electric Rope Shovels**



All brand names, model names or marks are owned by their respective manufacturers. FLSmidth/FLS has no affiliation with the original equipment manufacturer. These terms are used for identification purposes only and are not intended to indicate affiliation with or approval by the OEM. All parts are manufactured by, for and warranted by FLSmidth/FLS and are not manufactured by, purchased from or warranted by the original equipment manufacturer.

### **Premium components**



#### Front idler

You need an idler that will hold up longer. That is why we use high strength alloy steel to to give them additional strength. Each of our idlers is made using our premium bronze bushings give you the quality you deserve.

#### Straddle mount for front idler

With the conventional OEM idler arrangement, the bearing blocks seize to the idler shaft, causing stress and decreasing the life of the idler and bushing. Our straddle mount splined front idler has an enlarged thrust washer that absorbs greater thrust loads during operation to increase the life of the idler. It also has 92% more bearing surface area and gives you a longer bushing life because we have improved the design of the grooves and the contact with the bearing.

This design decreases the time involved in maintenance. The idler and bushing hold up better against wear, allow for even lubrication and decrease the stress on the idler system. At the same time as you are getting longer life from your idler and bushing, you can count on the indexable collars to maintain your end play, and these lateral adjustments are easier because the shaft is collared. With this straddle mount design, you can rotate and replace your bushings without breaking the chain.

We can perform retrofitting on your existing front idlers to create a splined configuration for them.




#### **Drive tumbler**

The track lug on our drive tumbler has been precisionengineered to reduce backlash. In addition to it working better, the tumbler lasts longer because of our unique manufacturing process. We optimise the metallurgical composition of the drive tumbler so that it holds up better against wear.



#### Lower rollers and rear idler

Unlike conventional rollers, we forge the body of our rollers from a single piece of steel. We complete the rollers with our premium bronze bushings. The finished product is one that is engineered for maximum strength.



#### **Thrust washers**

Our premium thrust washers undergo a unique process.

- Uniform element dispersion— Unique chilling process to stop migration
- Perfect concentricity— Simultaneous 4-axis turning
- Porosity-free/uniform grain structure— Centrifugal casing technique ensures alloy integrity



#### **Track pads**

Track pads bear an extreme weight load, so we make ours stronger than conventional pads. We use only the highest quality materials because they last longer. When your track pads can better support your equipment, you can go farther between maintenance shutdowns.

Our standard track pads are made with high quality manganese steel. We also have heavy duty and custom alloy metallurgical options available to meet the specific demands of your mine.



#### **Premium bronze bushings**

We manufacture a wide variety of bronze bushings

- Idler bushings
- Roller bushings
- Shipper shaft bushings



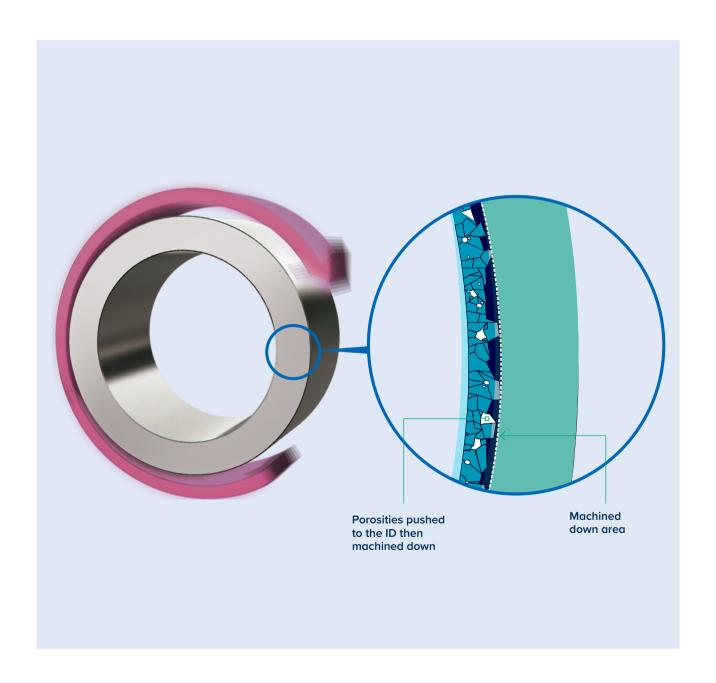
#### Invest in parts you can rely on!

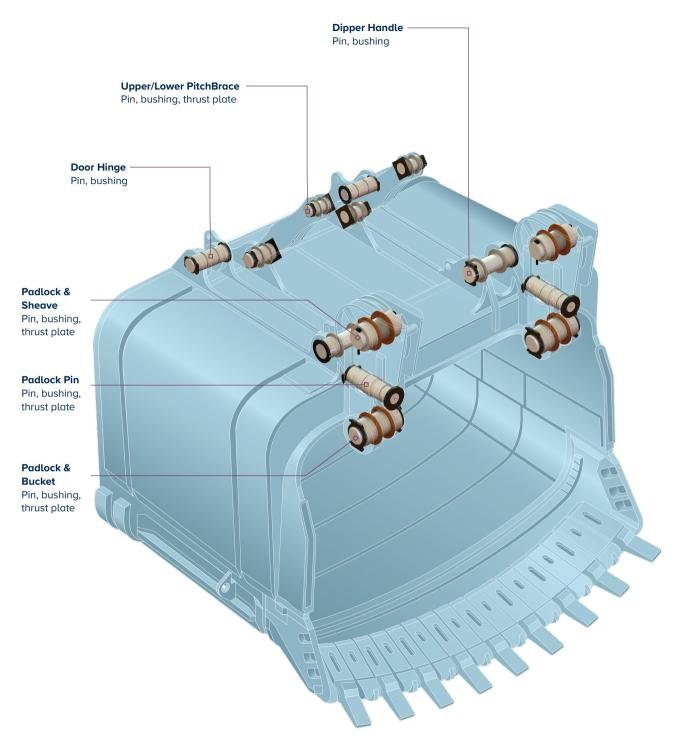
We know that your success depends on our quality control so we dedicate more time and people to our inspections than any of our competitors. From our strict metallurgical standards and precision machining processes to our exacting inspections, our quality assurance protocols align our processes to produce quality and dependable results. We are ISO 9001 certified, and our program is managed here along with our traceability and record retention. If you need to cut a line to make room for thrust washer copy, this line may be removed. For each part, we can confirm any possible production details that are needed.

#### Superior manganese steel casting

We use a unique centrifugal casting process for our manganese steel. We start our process with the highest grade of metallurgical components to maximise the durability of the final product. When we are ready for casting, we use strict control of our melting and pouring temperatures and a centrifugal casting technique. Because of the way we cast the steel, the metal grain structure is consistent, the grain boundaries are tight and the diameter of the part is perfectly round.

After casting a part, we use an exclusive cooling process that prevents metal grains from drifting and minimises pearlite. The final result is a flawless part with the highest possible level of integrity.





#### Pin and bushing sets

Take full advantage of our expertise in applied mining and engineering, and use our mated pins and bushings together. We are confident that our pin and bushing sets will stand up to the mining industry's heaviest demands. These sets can be designed and produced specifically for custom, extreme applications using a variety of materials that maximise performance.

We offer complete bucket pin and bushing kits that are customised for your shovel. Be sure to have everything that you need on hand next time you need to do maintenance on your bucket. Talk to FLSmidth about the efficiency and effectiveness of our pin and bushing kit options.

## We offer consistent, top-quality spare parts... as always

This is what we do and have been doing more than 80 years. Your machines need to run reliably to keep your business successful. We're here to help keep that equipment operating efficiently.

#### **Premium pins**

We are the leading supplier of high quality dipper, handle, bail and equaliser replacement pins in the mining industry. With over eight decades of experience, state-of-the art equipment and our selection of the highest quality raw materials, we manufacture unmatched replacement pins.

#### **Induction hardened pins**

Our induction hardened pins have an extended service life because our unique hardening process penetrates the pin deeper than our competitors' pins. Conventional pins have an approximately 12.7 mm (1/2 in) thick hardened layer. Our induction hardening process creates a hardened layer that is deeper and more wear resistant,

#### Proprietary overlay pins

Our overlay pins are manufactured using an automated process to precisely control the depth that the overlay material penetrates the base metal. The technique we use involves making multiple passes over the pin, adding a small amount of overlay each time. This process keeps the pin strong while adding the versatility that overlay provides. Our pins have the optimal amount of overlay without diluting the base metal. In contrast, other overlay pins on the market are often weaker because the overlay penetrates too far into pin and dilutes the base.

You can trust EXCEL™ overlay pins to stand up to extreme applications. In fact, they last up to five times the life of heat treated pins. The overlay material we use has a hardness of over 60 HRC.

#### **Surface finish**

No matter what type of pin you need, the surface finish of our pins exceeds industry standards. We accomplish this by focusing more time on each pin and applying more passes than our competitors. Then every pin goes through an inspection process to make sure that the finish meets our strict standards. The fine finish that we achieve is free of pores and extends the life of the pin. For our overlay pins, this attention to the finish also makes sure that the overlay application is the full depth of the mating contact surfaces.

#### **Customised designs**

All our pins and bushings can be customised to your specifications and requirements. As a standard, we adhere to tight tolerances, and any dimensional tolerances that you require can be accommodated. Whether you have specific maintenance objectives that you are concerned about or want to discuss extreme loads and environments, our pin and bushing experts will work with you to engineer exactly what you are looking for. All customisation is available for single pins and sets of mated pins and bushings.



Welded Head




**Dual Collar** 



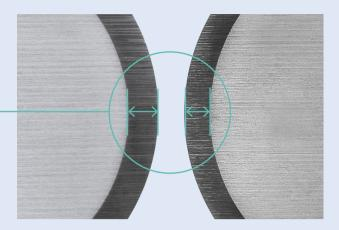
Machined Head

#### **Induction hardened pins**

- Provides outstanding service life
- Greater penetration than the competition



Deeper hardening. 1/2" to 5/8" (12.7-15.88mm)




**EXCEL** hardening

Conventional depth



EXCEL finish



Unacceptable finish

### Our surface finish exceeds industry standards

- More passes applied than the competition
- Fine surface finish provides extended life
- Ensures full-depth overlay application with mating contact surfaces
- 100% Inspected

Porosity


#### **EXCEL** proprietary overlay pins

### Setting new standards throughout the mining industry

Our pins are manufactured using an automated process to precisely control the depth of penetration of proprietary overlay material to the base metal. This technique allows for the application of the optimal amount of overlay material without further dilution of the base metal which is commonly found in other overlay pins on the market.

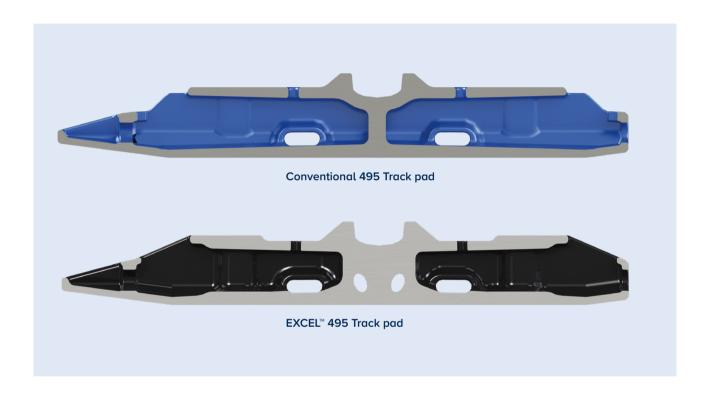
#### Multi-pass overlay penetration is the key

- Soft core retains toughness, adds versatility
- Our pins stand up to extreme applications
- Proprietary overlay material with hardness ranged at 60+ hrc
- Surface finish exceeds industry standards



## Working with you to optimise performance

We partner with operations like yours around the world to develop customised solutions for lasting performance in critical equipment.



#### 495HF custom track pad


- Added wall thickness to the track shoe for extra strength
- Structure under roll path strengthened to prevent crushing of the internal cavity
- Debris guards added for extra protection between the track pads

Whatever problem you may be having with your equipment, we are here to help. Our engineering and technical experts work directly with customers to solve problems in innovative ways.

We get our hands dirty and spend the time needed to fully understand the issues you are facing. After we have first-hand knowledge of your situation, our design engineer team goes to work to bring new thinking to the table and offer application-specific solutions designed for your operation.

#### Dipper latch bar and replaceable tip

- Replaceable tips and wear inserts offer longer wear life
- Reduce time for change-out of latch bar by replacing wear plates or tips in the field
- Wear inserts are available in chromium carbide and abrasion resistant materials
- Variety of configurations available for any model of dipper





#### **Undercarriage offerings**

The existing OEM undercarriage of your excavator can benefit from using our individual replacement parts as the original parts wear.

- Fully supported roll path
- Custom pin retention hardware
- Manganese track shoes for durability in hard rock applications
- Geometry was modified to enable more wear before hitting side frames

# Making a difference through engineering and unbeatable service

We offer superior parts. Then we go a step further by backing our parts with a team of specialists to answer your technical questions and work with you in the field to get your equipment working better than new.

#### Engineering you can count on

Original equipment manufacturers often leave room for improvement when it comes to part performance and site-specific considerations on the machines they design. EXCEL™ replacement parts are designed to get you better performance, longer wear life, improved safety, higher quality, complete compatibility and more durability. The only things you will see less of are maintenance and expense.

Yes, we use state-of-the-art, 3D-based design technology. But we also take advantage of the experience of former miners and quarry engineers who are on our staff and feedback from customers like you to make sure that what we are designing is relevant in the real world. We have been developing and manufacturing replacement components for more than 80 years, and we have produced a wide line of parts that surpass what you can expect from the equipment manufacturer.



#### Dependable field service

Our field service team is here to take care of you. We want to hear about any problems that you encounter in the field and will show up to help you resolve them. Many of our new part designs have come about as we work with customers to find solutions to common problems.



#### Sales and technical support

We have you covered with world-class service before, during and after the sale. Whether you need help finding a part for your application, have a custom request, need a metallurgical analysis or need any other technical assistance, we are here to help. Our talented and accessible team of design engineers and technical service engineers are ready to offer support because your time is too valuable to spend trying to find answers on your own.





#### Follow us here



flsmidth.com/linkedin



flsmidth.com/twitter



flsmidth.com/facebook



flsmidth.com/instagram



flsmidth.com/youtube

#### Contact us

#### FLSmidth A/S

2500 Valby Denmark Tel. +45 3618 1000 info@flsmidth.com

#### FLSmidth Inc.

Pekin Operations Pekin, IL 61555 Tel +1 309 347 3031 excelparts@flsmidth.com



flsmidth.eco/contact

Copyright © 2023 FLSmidth A/S. All Rights Reserved. FLSmidth and FLS are (registered) trademarks of FLSmidth A/S. This brochure makes no offers, representations or warranties of any kind (express or implied), and information and data contained in this brochure are for general reference only and may change at any time. FLSmidth does not guarantee or make any representation regarding the use or the results of the information or the data provided in the brochure in terms of its correctness, accuracy, reliability or otherwise, and shall not be liable for any loss or damage of any kind incurred as a result of the use of the information or data provided in the brochure.

