

# **Product datasheet**

# Single-toggle Jaw Crusher EB 11-08

# Simply easy crushing

High-capacity, high performance Jaw Crushers for primary crushing. With this crusher, material is crushed by compressive and shear forces. Flywheels with high moments of inertia generate a high crushing energy and compensate crusher peak loads. The main feature of the crusher is the enhanced kinematics of the swing jaw with a high stroke in the feed and discharge area, which ensures very high throughput rates.

# **Benefits**

- Simplified transportation, installation and maintenance thanks to compact design
- Reduced space requirements and no need for local engineering and fitting thanks to integral motor base
- Optimised wear elements enable fast and easy maintenance, reducing service times by up to 20%.
- Optimised geometry of the crushing chamber leads to up to 10% high throughput rates compared to market benchmark
- Efficient utilisation of the crushing chamber results in lower and more uniform wear of the crushing tools leading to up to 10% longer service life of bearing and wear parts

#### **Features**

#### **Crushing chamber**

- Optimised crushing chamber resulting in reduced wear and long operating life
- Optimum angle of nip for hard and tough materials

#### **Crushing jaws**

- Crushing jaws of high-grade manganese-alloyed steel
- Developed crushing plate profiling optimised for all kinds of feed material
- The crushing jaws can freely expand avoiding the transmission of high stresses to other components
- Easy change of the crushing jaws
- Strengthened design of the swing jaw to take up peak loads

#### Quick change of gap settings

Hydraulically assisted gap setting

## **Drive concept**

- V-belt drive
- Good accessibility
- Easy maintenance

### **Monitoring devices**


 Proper functioning is monitored by speed and temperature sensors

#### Housing and base frame

- Reinforced front- and back walls
- Cheek plates made of high-strength special steel

# Optional automatic grease lubrication unit

- Lubrication for bearings and labyrinths
- Lubrication system is monitored



# **Technical specification**


Application data				
Application	Primary crushing			
Feed material	Medium hard to hard rock and ore			
Capacity <sup>1</sup>	164 – 446 tph			
Technical data				
Configuration	Single-toggle jaw crusher			
Feed opening <sup>2</sup> (A x B)	800 mm x 1,100 mm			
Crusher height – inlet	1,900 mm			
Crushing jaws	One piece design			
Opt. crusher speed	200 – 230 rpm			
Gap setting method/ Adjustment range CSS <sup>3</sup>	Mechanical, hydraulically assisted / 70 – 225 mm			
Drive concept	V-belt			
Installed drive motor power <sup>4</sup>	Opt. 110 KW (up to 132 KW)			
Weight and dimensions				
Total weight⁵	Approx. 28,000 kg			
Heaviest piece for erection	Swing jaw assembly 8,5 t			
Heaviest piece for maintenance	Fixed jaw 1,9 t			

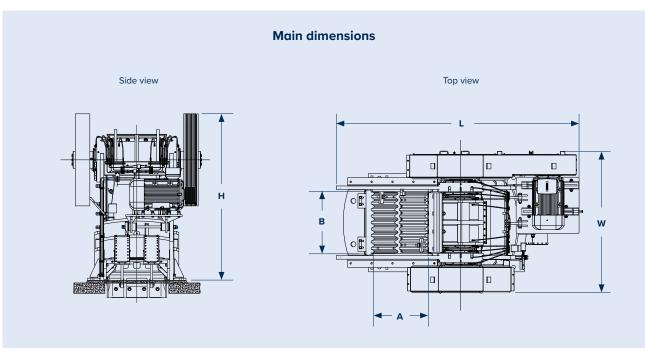
 The actual throughput depends on the feed material characteristics (e.g. bulk density, hardness UCS, feed particle size distribution, moisture content), the desired product size and the selected machine settings (e.g. gap setting CSS).

Approx. 4,350 mm x 2,700 mm x 2,900 mm

Main dimensions of the crusher (L x W x H)

- 2. Width A = maximum length between the crushing tools of the oscillating swing jaw and the fixed crushing jaw.
- 3. CSS = Closed Side Setting (gap setting). The min. CSS depends on the properties of the feed material.
- 4. Motor rating range applicable for < 1000 m altitude. The nominal motor power selected for the respective application depends on the feed material characteristics, desired product size, actual machine configuration and actual installation height. Due to the generously dimensioned flywheels, smaller electric motors can also be used.
- Weights indicated do not include base frame, drive motor and tools. Weights may vary depending on the respective machine configuration.





A	B	H	L	W
[mm]	[mm]	[mm]	[mm]	[mm]
800	1,100	2,900	4,350	2,700

#### FLSmidth A/S 2500 Valby Denmark Tel. +45 3618 1000 info@flsmidth.com

www.flsmidth.com

# FLSmidth Inc.

Salt Lake City Operations Midvale, UT 84047-5559 Tel. +1 801 871 7000

info.slc@flsmidth.com

## **FLSmidth Mining** Technologies GmbH

**Ennigerloh Operations** 59320 Ennigerloh Germany Tel. +49 201 828 3000 mining-technologies@flsmidth.com

Copyright © 2023 FLSmidth A/S. All Rights Reserved. FLSmidth and FLS are (registered) trademarks of FLSmidth A/S. This brochure makes no offers, representations or warranties (express or implied), and information and data contained in this brochure are for general reference only and may change at any time.